Stock Code 002352. SZ





S.F. Holding 2022 Investor Presentation



Disclaimer

This presentation is prepared by S.F. Holding Co., Ltd. (hereafter referred to as the "Company") for this meeting and discussion only. When you are reading this presentation or attending this meeting, it shall be deemed that you have acknowledged and agreed to the following restrictions:

- All information in relation to the Company contained in this presentation shall be the proprietary and confidential information of the Company and be kept strictly confidential.
- The information contained in this presentation shall only be used by attendees of this meeting, and shall not be copied by any means, or disclosed or distributed to any other persons, or referred to or used in any other reports or documents.
- The information contained in this presentation might be changed and the Company shall not undertake any obligation for any update of such information. Part of the information contained in this presentation might be sourced from third-party channels and has not been verified independently. This shall be brought to the a ttention of all investors.
- This presentation may include forward-looking statements. Except statements of historical facts, all statements of business activities, events or development tre nds that might possibly or will happen as anticipated or expected by the Company are forward-looking statement (including but not limited to forecasts, targets a nd estimates). Subject to a number of variable factors, the Company's actual performance or development may differ materially from such forward-looking state ments. The above-mentioned variable factors include without limitation: industrial competition, Covid-19, market risks, legislation, fiscal and regulatory changes, international economic and financial market conditions, political risks, project approval and other risks and factors beyond the control of the Company. This shall be brought to the attention of all investors.

Agenda – 2022 Investor Presentation



Key Themes of 2022 Investor Presentation



Lean Management

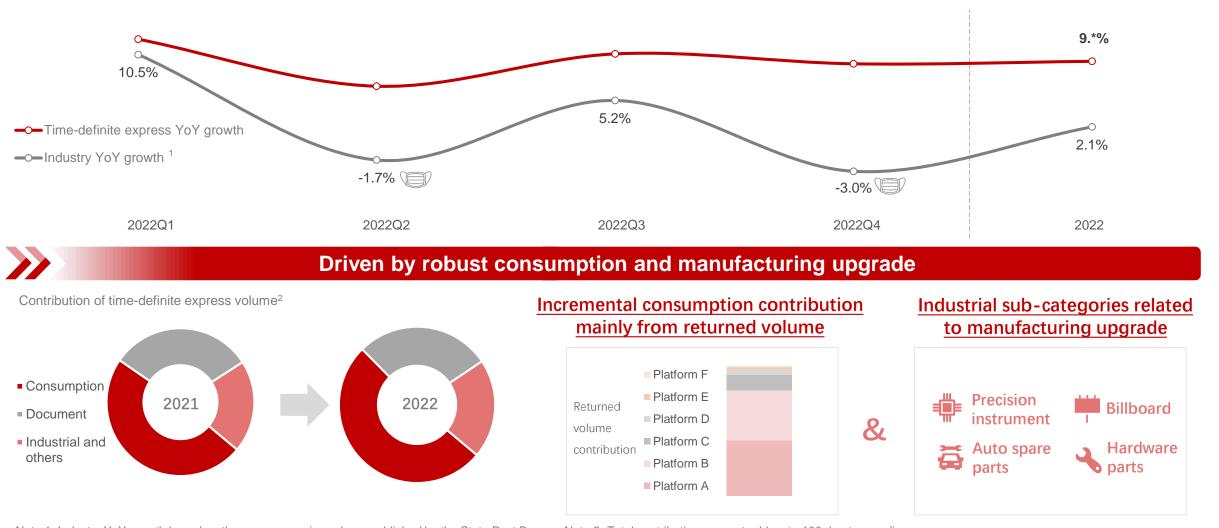
Product Leadership & Sustainable Growth Lean Operations & Profitability Enhancement

Network Optimization & Efficiency Improvement



Product Leadership & Sustainable Growth — Time-definite Express

Higher-than-industry growth from time-definite express business

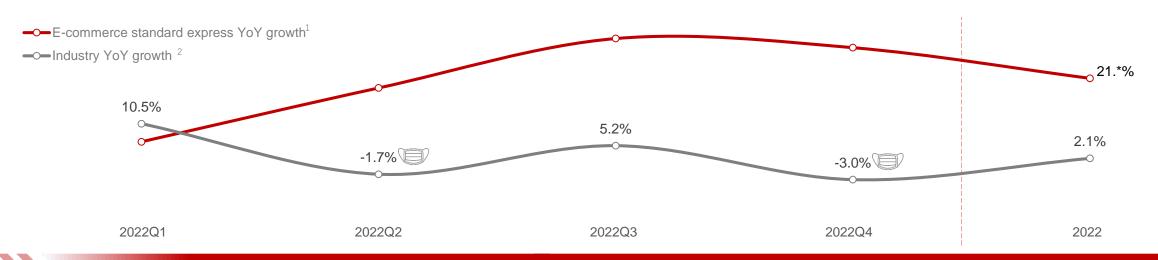


Note 1: Industry YoY growth based on the express service volume published by the State Post Bureau; Note 2: Total contribution may not add up to 100 due to rounding

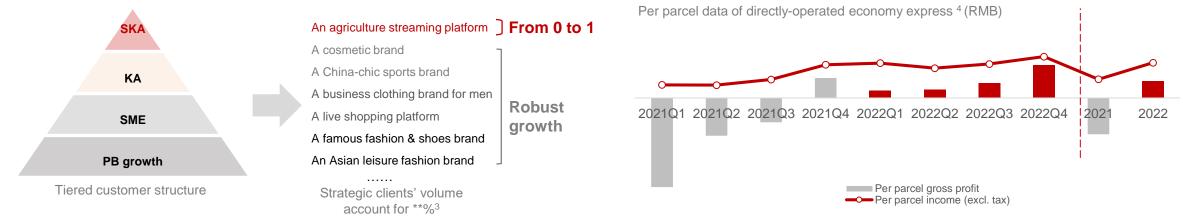
5 (SF) <u>3</u>

Product Leadership & Sustainable Growth — E-commerce Standard Express

Directly-operated and differentiated services boosted growth in e-commerce standard express



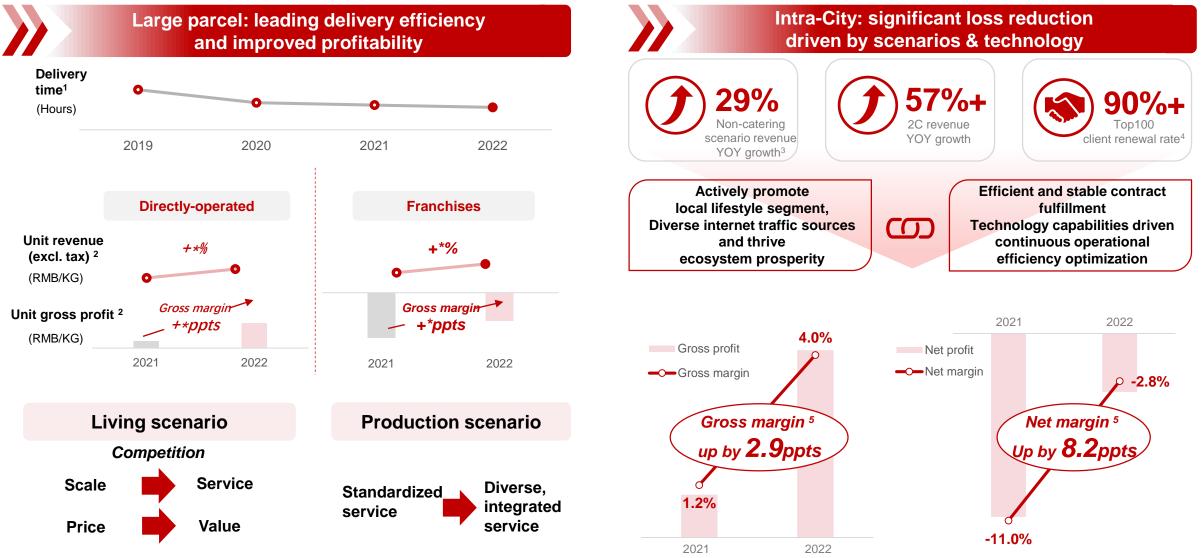
Unit profit significantly improvement mainly driven by tiered customer management



Note 1: E-commerce standard express' YoY growth within Economy Express, excl. volumes of Concessionary Special Delivery and Fengwang Express; Note 2: Industry YoY growth based on the express service volume published by the State Post Bureau; Note 3: Refers to the percentage of SKA volume for e-commerce standard express; Note 4: Excl. Fengwang Express



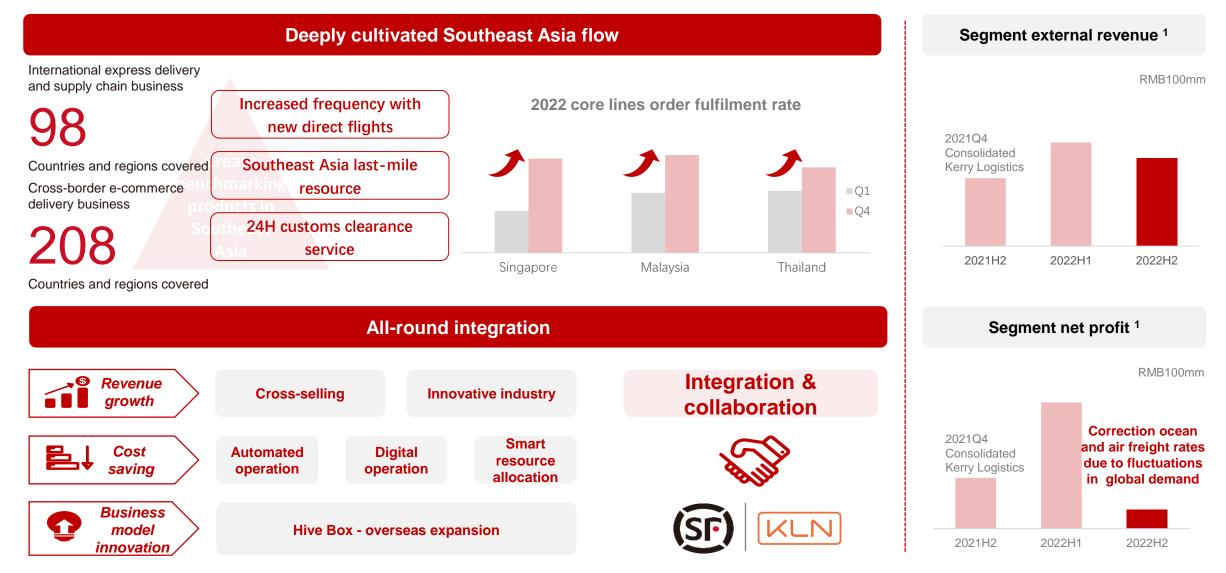
Lean Operations & Profitability Enhancement — New Segments



Note1: Delivery time - SF Ground Freight Express has taken external environment into consideration. Oct 2022 data; Note 2: Large parcel refers to Freight business (SF Freight and SX Freight), and Time-definite Express and Economy Express' with goods heavier than 20KG (restricted flow direction and distance); Note 3: Except food delivery, excluded last-mile revenue, January 1, 2022 - December 31, 2022; Note 4: Data from January 1, 2022 to December 31, 2022; Note 5: Based on gross profit reported by SF Intra-City



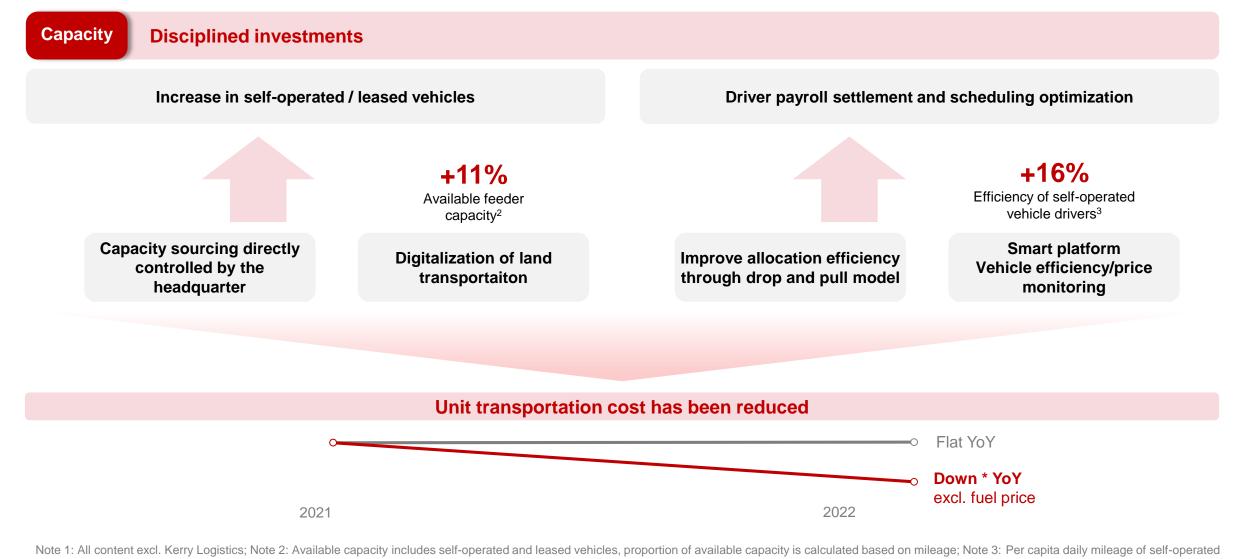
Network Optimization & Efficiency Improvement — International Integration



Note 1: Reported financials of supply chain and international segments



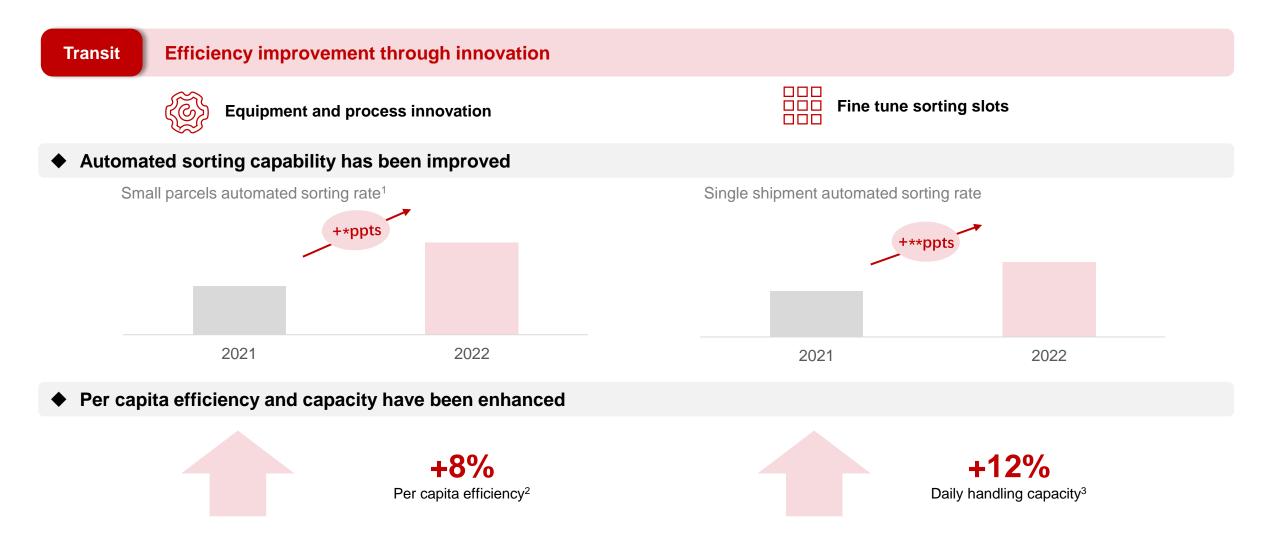
Network Optimization & Efficiency Improvement – 2022 Initiatives Overview



vehicle drivers



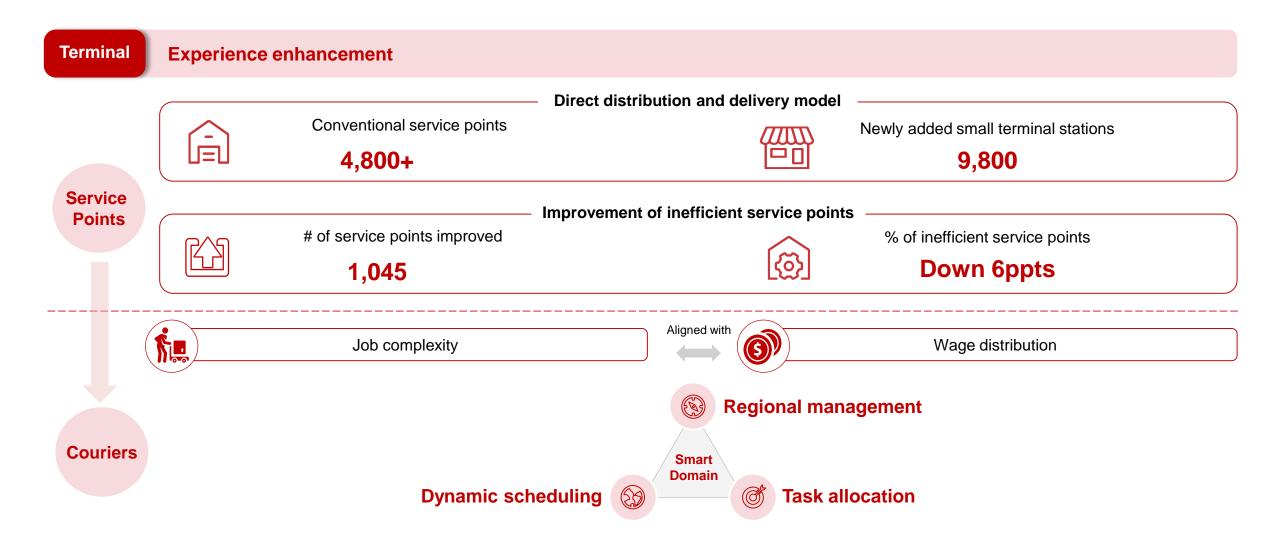
Network Optimization & Efficiency Improvement – 2022 Initiatives Overview (cont'd)



Note 1: Small and light parcels less than 3KG, except for specific categories such as fresh goods; Note 2: Attendance efficiency of small parcel transit depot; Note 3: Daily handling capacity of small parcel transit depots across the network

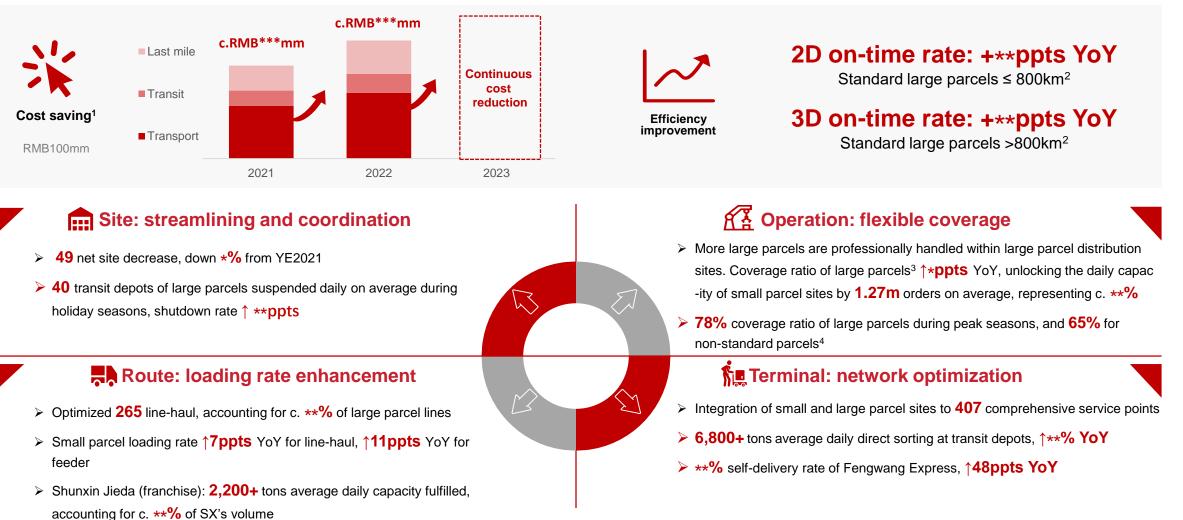


Network Optimization & Efficiency Improvement – 2022 Initiatives Overview (cont'd)





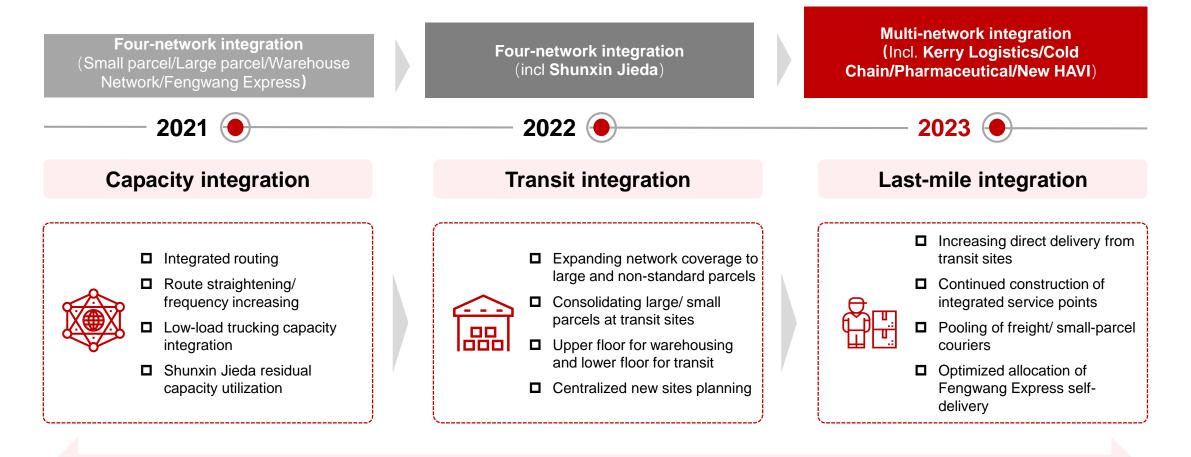
Network Optimization & Efficiency Improvement — Cost Saving from Network Integration in 2022



Note 1: Cost saving with integration vs. without integration, excluding non-integration factors' impact; Note 2: Dynamic on-time rate of the large parcels coverage rate for standard large parcels; Note 3: Proportion of large parcels entered large parcel distribution sites



Network Optimization & Efficiency Improvement – Network Integration in 2023

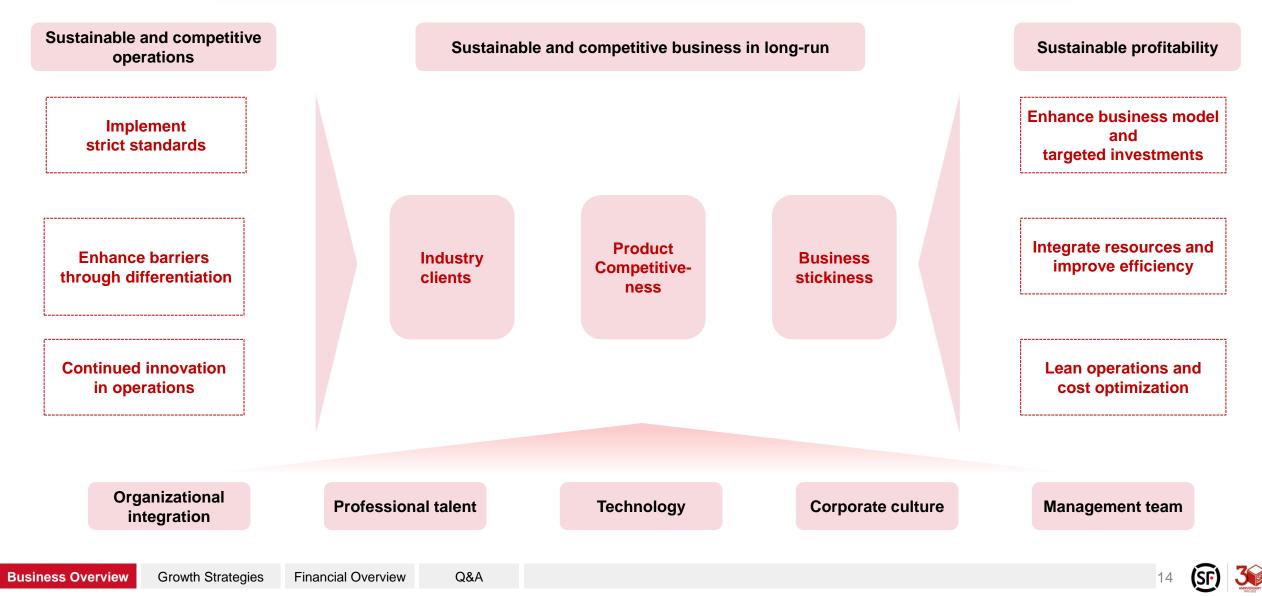


Integration support: technology system, tools and models, assessment system



Key Operating Focus for 2023

Sustainable and robust growth



Agenda – 2022 Investor Presentation



Key Themes of 2022 Investor Presentation



Innovation

Nine Emerging Sectors

New Platform Partnerships

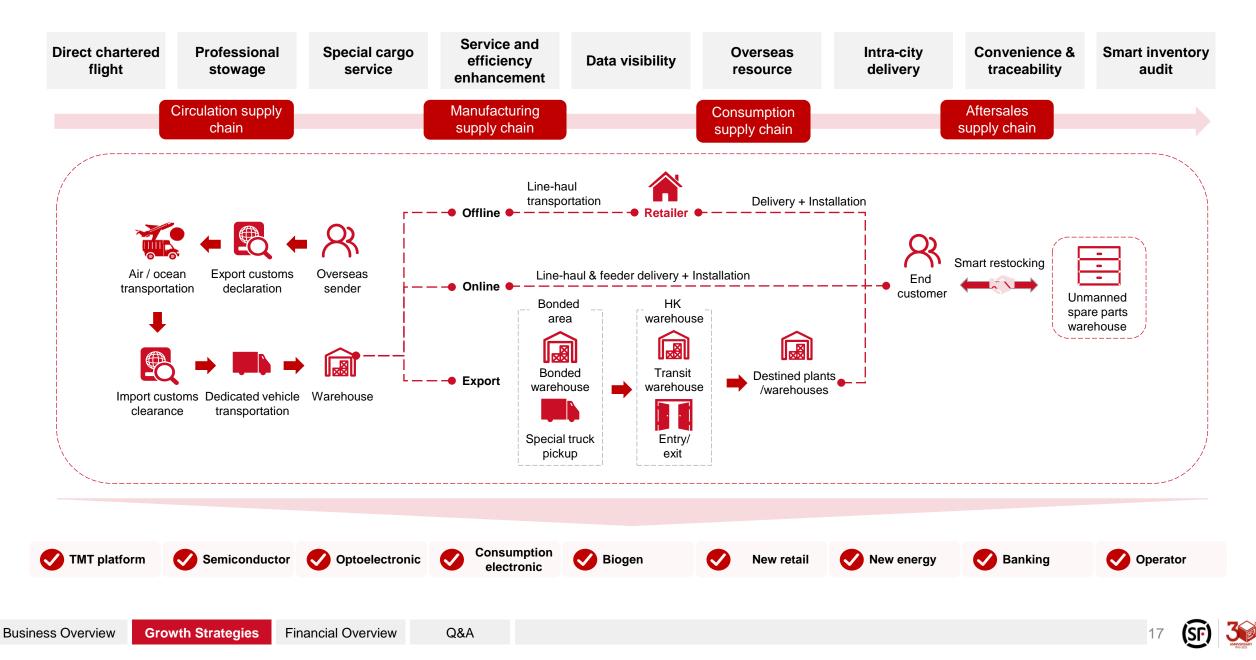
Ezhou Huahu Air Cargo Hub Bringing New Growth Curve



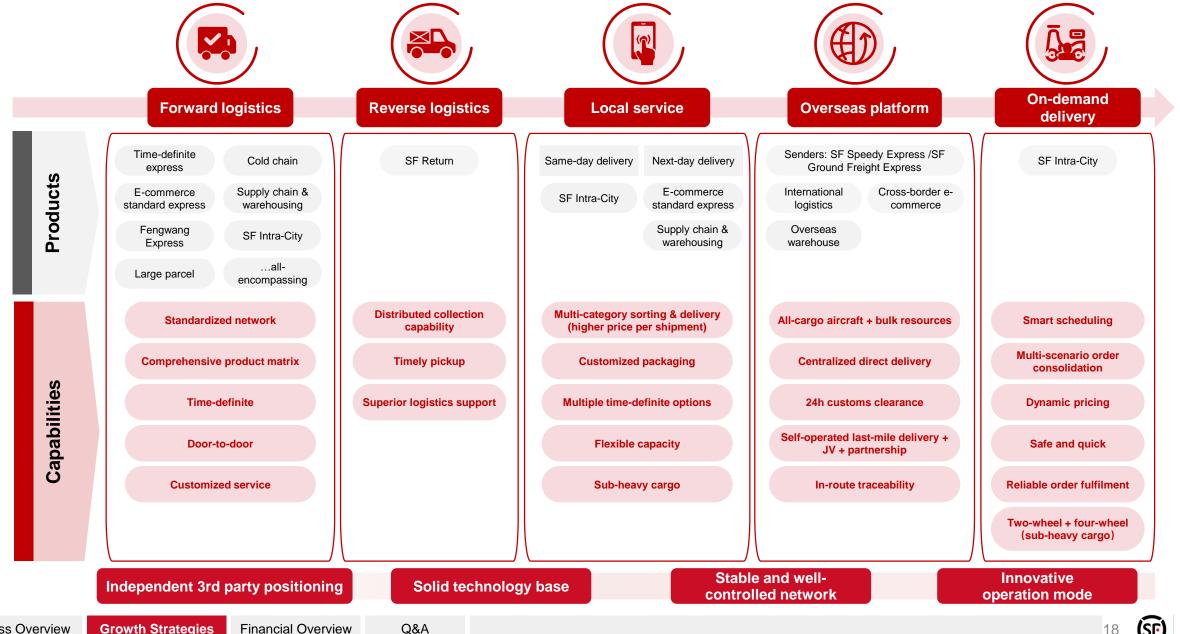


Comprehensive Product Matrix Targeting Nine Emerging Sectors

CONFIDENTIAL



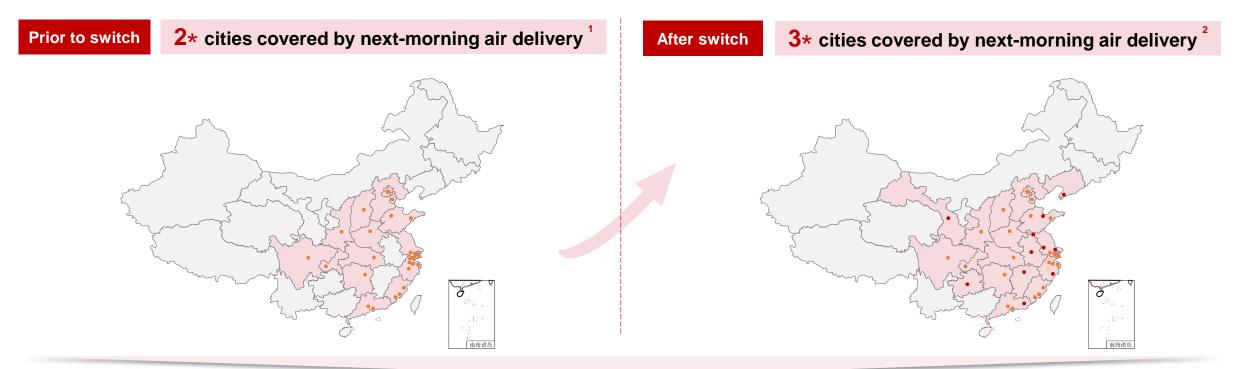
Comprehensive Product Matrix Covering All E-commerce Scenarios in New Retail era



Business Overview

Financial Overview

Ezhou – New Air Cargo Hub Bringing New Growth Curve



- Expected improvement in on-time rates for SF Speedy Express
 - 2D12 on-time rates +9.*ppts; 2D18 on-time rates +2.*ppts

- Potential growth in next-morning delivery accounts for c.*% of time-definite express shipments
- **Controllable cost** •



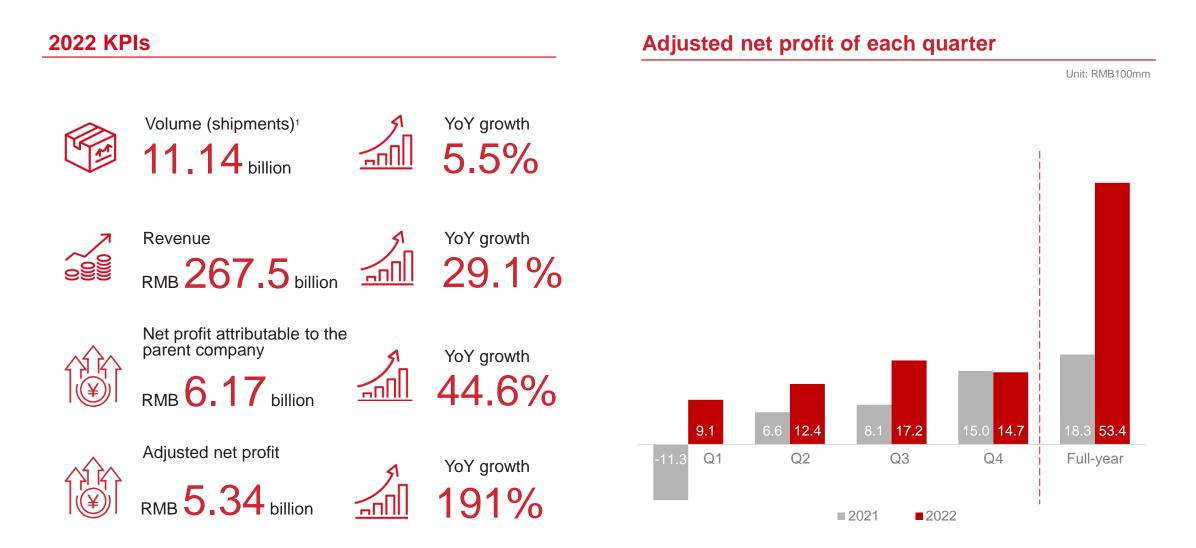
Note 1: Cities covered by 800KM+ next-morning air delivery as of YE2022 (including direct-flight destinations); Note 2: Cities covered by 800KM+ next-morning air delivery after completion of Ezhou Hub (including direct-flight destinations), with 11 cities added, and 3 cities removed; Note 3: Estimated based on historical data for time-definite express in cities newly covered by next-morning delivery service



Agenda – 2022 Investor Presentation

	#			Section			
	1			Business Overviev	W		_
	2			Growth Strategies	S		
	3			Financial Overvie	W		
	4			Q&A			
Business Overview	Growth Strategies	Financial Overview Q	Q&A			20 (ST	

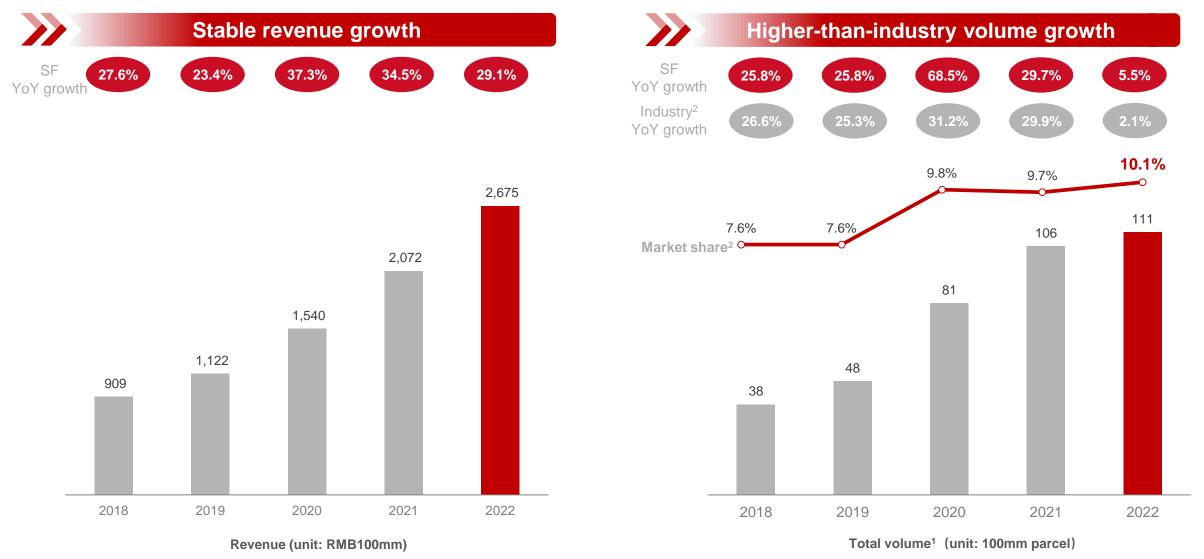
2022 Results: Significant Improvement in Profitability Despite External Pressure



Note 1: The volume does not include the express delivery volume of Kerry Logistics, nor includes volume of international freight and freight forwarding and supply chain



Revenue and Volume: Growing Revenue and Rising Market Share

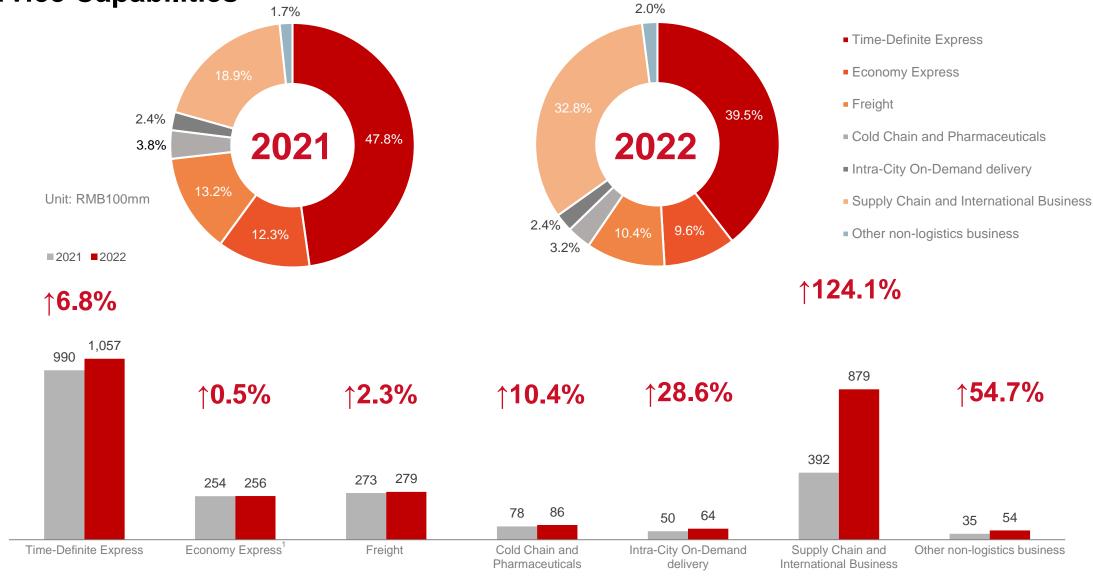


Note 1: The volume does not include the express delivery volume of Kerry Logistics, nor includes volume of international freight and freight forwarding and supply chain; Note 2: Overall growth and market share for the industry based on the business volume of the national express service enterprises published by the State Post Bureau



22

Revenue Breakdown: Balanced Revenue Mix and Enhanced Integrated Logistics Service Capabilities

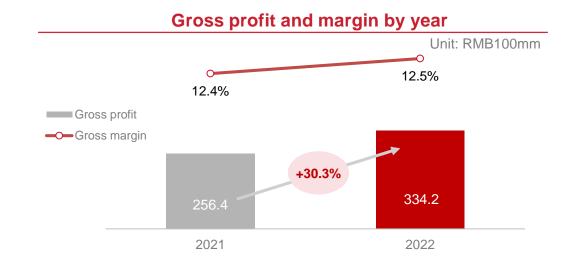


Note 1: Concessionary Special Delivery business under "Economy Express" category has been officially phased out since July 2022

Q&A

23 (SF) <u>3</u>

Gross Profit and Margin: Recovery Driven By Lean Operations



External challenges

Slower production activities, weaker consumer demand, and temporary closure of service points in certain cities



Lower global air and ocean freight demand and rates



Surging fuel price

Enhancement drivers

Focus on core logistics for sustainable and robust growth



Revenue: proactively optimizing product mix to enhance service quality and product competitiveness



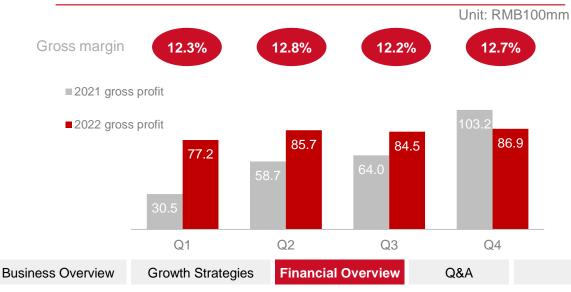
Cost: cost control and multi-network integration; maximize synergies through resource sharing



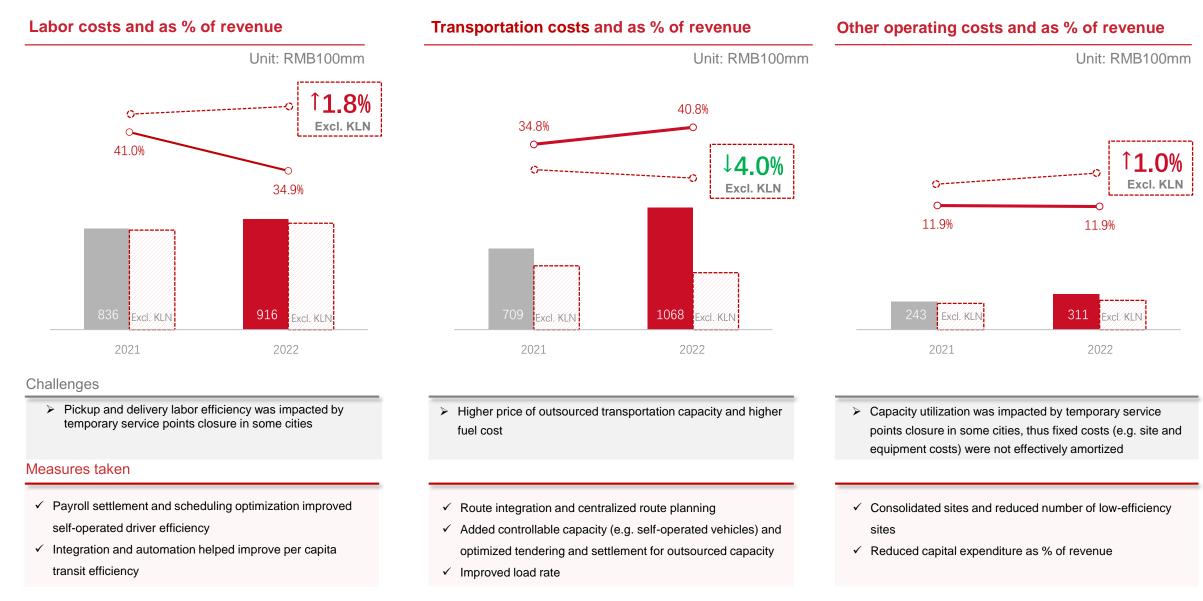
Consolidated Kerry Logistics results starting from 4Q2021



Gross profit and margin by quarter



Costs: Transportion Costs as % of revenue improved

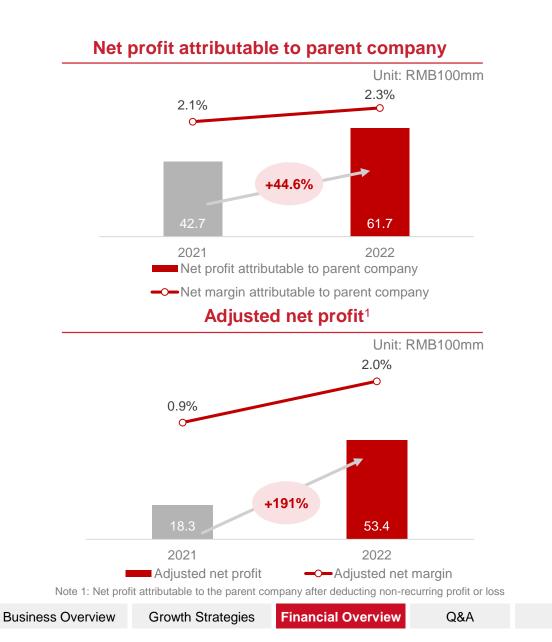


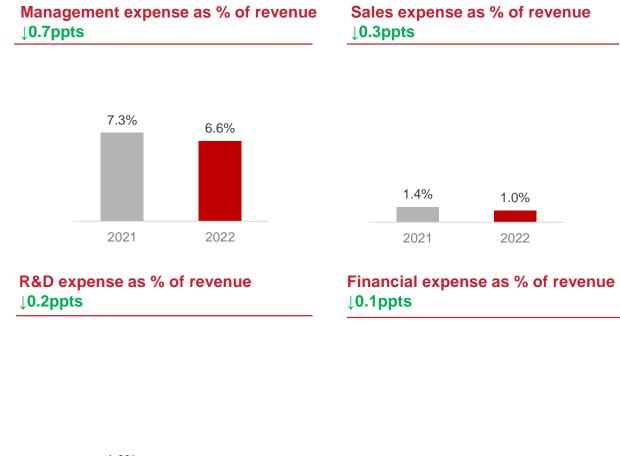
Note 1: Revenue in the ratio of cost to revenue indicates the logistics and freight forwarding revenue; dotted boxes and dotted lines in the charts refer to the cost and as % of revenue ratio excluding Kerry Logistics

Q&A

(Sr) 30

Expense Ratio Slightly Decreased, Leading to Higher Net Margin





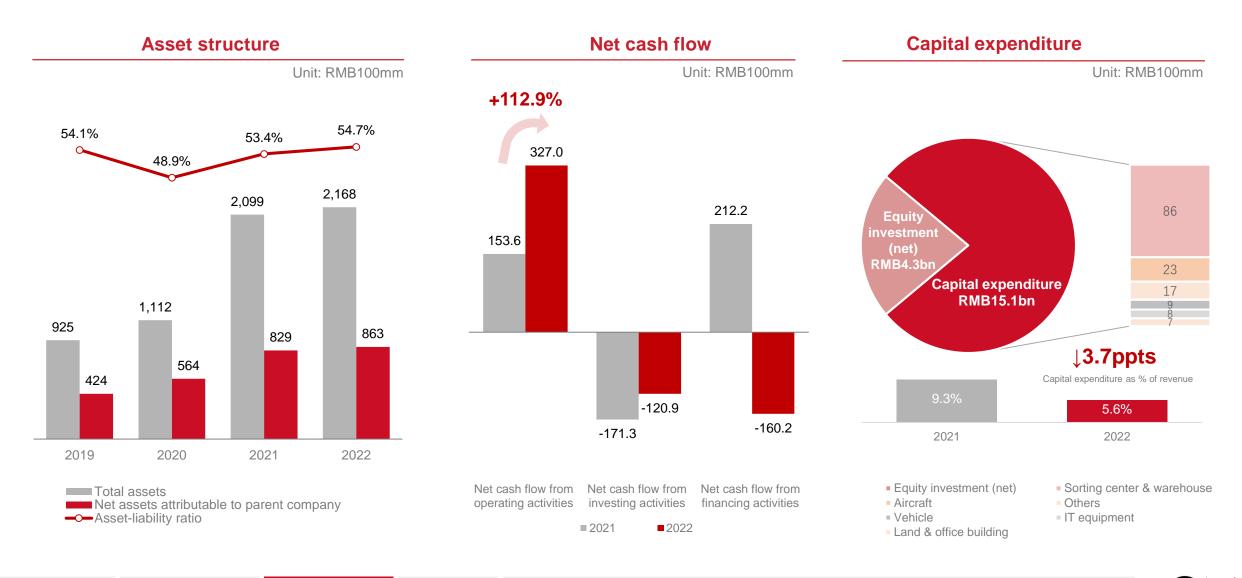






26

Net Cash Flow from Operations Increased Significantly, Capital Expenditure as % of Revenue Decreased







Stock Code 002352. SZ



